



Today we are sharing educational coloring pages that you can send home with students after they have completed lessons one and two in WunderKeys Primer Piano Book One.


The pages can be used as homework activities to reinforce recognition of finger numbers and quarter notes and half notes.

PRIMER COLORING PAGES



Primer 1 | Lesson 2

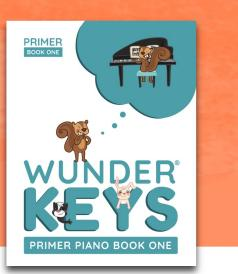
Color each fish body according to its note image. For example, if the note on a fish gets one beat, color its body blue. When the fish bodies are colored, have fun coloring their fins and faces.





WUNDERKEYS PRIMER PIANO

In Book 1 students will gain an understanding of the keyboard, read rhythmic notation, develop aural awareness, explore correct piano posture and hand shape, learn the musical alphabet, identify notes on treble and bass staves, play pieces accessible to small hands, and explore dynamics and time signatures.



BUY PRIMER 1


In Book 2 students will build hand strength and coordination, identify notes on the grand staff using guide notes, explore stepping and skipping, use finger-number clues to identify starting positions, read rhythmic notation, strengthen aural awareness and acquire confidence playing "out of position".



PRIMER

BUY PRIMER 2

In Book 3 students will improve efficiency in cross-staff note reading, build hand strength and coordination, improve bilateral abilities, read hands-together notes on the grand staff, explore stepping and skipping patterns, strengthen aural awareness, and continue acquiring confidence playing out of position.



BUY PRIMER 3



Color each fish body according to its note image. For example, if the note on a fish gets one beat, color its body red. When the fish bodies are colored, have fun coloring their fins and faces.

